

Protecting Your Employees in Public Health Emergencies



Dispensing Site Workbook for Businesses

Your Employees' Health • • • Your Company's Future

ou protect your business by planning for the unexpected — anticipating events and managing situations at hand. Local public health agencies take the same approach to protecting the health and safety of our communities.

In today's post-9/11, post-Katrina world, collaboration between government and private industry is more important than ever in the areas of emergency preparedness and homeland security. That is why we are calling on you, as a local business leader, to help protect your organization, your employees and the community by making your business a Dispensing Site for medications during a public health emergency.

Taking a few small steps now to prepare for future public health emergencies will not only protect your greatest asset — your employees — but also help prepare the entire community to respond effectively.

We are asking you to read this workbook and learn if a Dispensing Site is right for you and your business. The workbook will answer key questions about what it takes to become a Dispensing Site, and how to develop such a program jointly with your local public health agency.

The workbook is not a complete Dispensing Site plan, but rather a key reference document to help you begin the planning process.

We hope that this workbook will inspire you and your staff to develop a Dispensing Site plan — one of the most effective ways to protect yourself and your employees during a public health emergency.

Imagine This Scenario...

hether by accident or as part of a terrorist attack, a biological agent such as anthrax has been released and millions of people across the nation are at risk, including those in your community. People need preventive medications immediately, so the Centers for Disease Control ships supplies from its Strategic National Stockpile to local public health agencies.

These agencies activate long-standing and well rehearsed plans to dispense the medicine at special sites. But even with extensive preparation there are long lines at every site as tens of thousands of people wait in line for their pills. People are stressed about missing work, trying to calm their children as they endure long waits, and tempers are starting to flare.



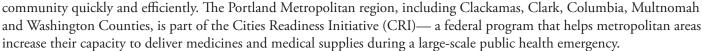
Volunteers wait in line at a dispensing exercise.

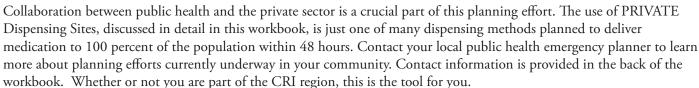
But not for you and your employees. You planned ahead, and are activating your PRIVATE Dispensing Site. Your employees know that they and their families can avoid the public dispensing sites and get their medications at work. With important paperwork already on file, the process is quick and easy. Your employees and their families are protected from harm, and your business keeps running smoothly.

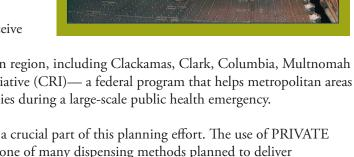
he Strategic National Stockpile (SNS) is a national supply of medications and medical supplies to be used for emergency situations such as a bioterrorism attack or natural disaster.

Within 12 to 24 hours, the U.S. Centers for Disease Control and Prevention (CDC) can deploy a large shipment from the SNS, known as a 'push-pack,' anywhere in the United States or its territories, to supplement and re-supply state and local health and medical resources. After this initial shipment, additional components such as vendor-specific products and other items from the SNS may follow.

State and local health agencies must have plans in place to receive shipments from the SNS and distribute their contents to the







A Program Designed to Meet Your Needs ...

Dispensing Sites: Enhanced Protection During Public Health Emergencies

Dispensing sites are fixed locations where medications from the Strategic National Stockpile can be given out to people in response to a public health threat or emergency.



A **PRIVATE Dispensing Site** is a location that is operated by a private business for a specific population (i.e., its employees and their families). PRIVATE Dispensing Sites are not open to the public. Operating a PRIVATE Dispensing Site provides your business and your employees with extra security during a public health emergency.



A **PUBLIC Dispensing Site** is a location operated by a private business or community organization, in coordination with the local public health agency, to serve their employees and families as well as the public residing in that community. A PUBLIC Dispensing Site may also be an agreement with the local public health agency to use a private facility for dispensing to the entire public during an emergency. By operating a PUBLIC Dispensing Site your organization, with your local public health agency, will have the means to help minimize the impact of the emergency on your business and the neighboring community.

By choosing to become either a PRIVATE or PUBLIC Dispensing Site, your business will be better protected in the event of a public health emergency. By providing the materials and support they need, your business helps to ensure the general health and well being of not just your employees, but all of those affected by the public health emergency.

Please note: The content of this workbook focuses primarily on PRIVATE Dispensing Site plans. If you are interested in creating a PUBLIC Dispensing Site, public health agency coordinators will work closely with you to create a plan that best serves your business and your community.

... and Serve the Community

Local Public Health: What Can You Expect?

Current Planning Efforts

Local public health agencies in the Portland Metropolitan region have created plans which identify sites and resources that can support PUBLIC Dispensing Sites during a public health emergency. Each site has been evaluated to ensure that it is appropriate for such use, and plans have been made for all aspects of setting up the Dispensing Site, including:

- Communicating with the public
- Communicating among emergency responders (police, fire and EMS)
- Transportation of medicines and supplies to each site
- The flow pattern of dispensing at each site
- Security and safety precautions
- Staffing for the site, including professionals and volunteers
- Necessary supplies

During a public health emergency, local public health agencies would need to rely on many different community partners to help provide all of the services necessary to dispense emergency medications to the population. PRIVATE Dispensing Sites will be an important part of the process.



Public Health Departments in the Portland Metro Region

ocal public health departments are leaders in improving the health and well-being of our communities.

The Portland Metropolitan region, encompassing four Oregon counties and one Washington State county, is served by local health departments that work together to protect public health.

These agencies help prevent disease, illness and injury, and positively impact the social, economic and environmental factors fundamental to good health.



State of Oregon counties represented: Columbia, Washington. Multnomah and Clackamas. State of Washington county represented: Clark.

How PRIVATE Dispensing Sites Fit into Planning

PRIVATE Dispensing Sites will play an important role in any situation where it is necessary to provide emergency medications to the entire population. Traditional medical providers, such as hospitals and medical clinics will likely be overwhelmed during a large-scale public health emergency. PUBLIC Dispensing Sites will also be highly stressed in a situation where the entire population needs to be given medications in a short time frame.

PRIVATE Dispensing Sites will help relieve some of the pressure on PUBLIC Dispensing Sites by reaching portions of the population independently. As a result, long lines and public anxiety can be reduced and resources will be used more efficiently.

Becoming a
PRIVATE Dispensing Site
is your opportunity
to play an active role
in protecting the health
of our community.

PRIVATE Dispensing Sites can also help businesses ensure that their employees are protected — and therefore able to continue working and/or return to work more quickly. Employees will feel secure in knowing that their company is willing to take the 'extra step' to ensure that they and their families are taken care of in the event of a public health emergency. As employees feel more confident in the steps your business has taken to protect them, they will likely feel an increased sense of commitment and loyalty.

Finally, PRIVATE Dispensing Sites are a highly appropriate way to reach certain special populations that might find it difficult to come to an PUBLIC Dispensing Site.

Ultimately, the need to serve the public during a public health emergency is great. Partnering with your local public health agency to become a PRIVATE Dispensing Site is crucial in protecting the health of our citizens and enabling recovery efforts on a local, regional and global scale.

Understanding the Screening and Dispensing Process



Completing medical evaluations/ health assessments

One of the greatest values of a PRIVATE Dispensing Site is that paperwork can be completed ahead of time for the employees who will receive the emergency medications. At a PUBLIC Dispensing Site, however, large numbers of people will report all at the same time, and everyone must fill out required medical evaluations and contact forms before they can receive medications.

In a PRIVATE format, your business has the opportunity to provide the necessary forms to employees in advance and keep them on file until they are needed. Information can be updated periodically — perhaps annually — to reflect any changes in health status. When and if an emergency occurs, the forms will be at hand to simplify the dispensing process. Another option is that the forms can be distributed upon declaration of the Public Health emergency and collected just before the site is opened.

Sample forms are available for duplication in the workbook pocket. You may choose to use either on-site or contracted medical personnel to oversee the medical assessment process to ensure proper health safety and privacy measures are being observed.





Protecting employees' families

During any emergency, employees are most concerned with the health, safety and protection of their loved ones. Family members will form the support structure that allows your staff to continue working as the community endures and recovers from a public health emergency. For this reason, we recommend that you plan to provide medications to your employees' families as well. Though this may not be a requirement to become a PRIVATE Dispensing Site, it will greatly increase buy-in and support from your employees if they know that, in an emergency, their loved ones will be provided for without having to visit a PUBLIC Dispensing Site.

The exact definition of a family member is, however, up to you to decide. Definitions might include anyone claiming residence at the employee's household, those individuals identified as dependents on the employee's tax forms or insurance coverage, or an employee plus a specified number (one, three, five, etc.) of other individuals. Regardless of the approach you adopt, your decision should be clearly communicated to employees and included in your agency's emergency plans. Procedures should be in place to obtain medical evaluation forms (as described above) for any individual who will be served by your PRIVATE dispensing site.



Educating people

It is important to provide accurate and complete information to your staff. Let your employees know why and how the site would be established, and how the medication dispensing process will work. This will provide your employees with confidence in the overall approach, and is an opportunity to present accurate and reassuring information before and during the emergency. The following topics should be addressed in the information/education process:

Possible threatening agents

In a public health emergency it is very important that people are informed of the true nature of the threat. They need to know the answers to questions like:

- How do I know if I've been exposed?
- What are the symptoms?
- Is the disease contagious? If so, what do I need to do to protect myself and my family?
- What are the long-term implications?

Fact sheets about some possible threatening agents are available in the back of this workbook.

Medications

Your employees will also need to know about the types of medication that may be available to protect against or treat certain biological agents. They need to know how long they will need to take the medication and other details related to the specific situation. Information sheets regarding the medications from the SNS that might be dispensed at your location are available in the back of this workbook. If you decide to participate as a PRIVATE Dispensing Site, your business will receive updated information from your local public health agency as it becomes available.

Medical Personnel

To become a PRIVATE Dispensing Site, you will need to consider what medical personnel you currently have available, and whom you could procure to dispense medications. Regulations which identify who can legally dispense medications are determined by state law and could be altered in a large scale emergency. Check with your local public health agency regarding the policies that apply to your jurisdiction.

Your business may have medical personnel already on staff, or you may choose to arrange for outside medical personnel to come into your location. Such an arrangement will require a standing agreement between your business and the outside staff, including a clear understanding of how such an agreement will be activated at a time when their services will likely be in high demand.



Preparing Your Business for Public Health Emergencies: How to Plan for and Set-up Your PRIVATE Dispensing Site

Develop or Expand Continuity Plans

Your business should develop a comprehensive Continuity of Operations Plan (also known as a COOP). Continuity planning helps businesses, corporations and government agencies ensure that essential functions will keep going during a wide range of emergencies and events. A COOP allows you to anticipate potential emergencies and develop procedures necessary to ensure employee safety, as well as continuity of business. Contact your local public health emergency planner or your city or county emergency manager to learn more about developing a COOP for your business.

If your business already has a COOP in place, update it to include a mass dispensing component and outline procedures for PRIVATE Dispensing Site activation. Information in this workbook can serve as a guideline for developing that section.

Protect Your Assets — Prepare Your Employees

As your business plans to become a PRIVATE Dispensing Site, employees should be informed about the process and how it will affect them. Encouraging input and substantial feedback from employees will add value to the emergency preparedness measures of your business as a whole. Identify employees within your business who will assist with the planning and preparation process and involve them early.

☐ Appoint a committee

Appoint a committee or workgroup that can use this workbook to develop a comprehensive PRIVATE Dispensing Site Plan. This committee should include human resource personnel, continuity managers, medical advisors, logistics specialists and security staff.

☐ Determine who your site will serve

Decide whether you will accommodate employees' families in your preparedness effort, and identify beforehand how you will define household, dependents or family. Then determine how many total employees and family members will be served so that you'll be able to estimate the amount of medication needed at the time of a public health emergency.

☐ Provide education/information

Provide people with as much information about dispensing site operations as possible. If you are not already doing so, consider having key employees trained in emergency preparedness, National Incident Management System (NIMS), and the Incident Command System (ICS).

Emergency preparedness training courses, listed in the box to the right, can be instructor-facilitated at your organization or taken online. These courses will help educate your employees about emergency preparedness procedures and protocols.

Free online resources

http://training.fema.gov/IS IS-100, IS-200 and IS-700

http://www.redcross.org

http://www.ready.gov

http://www.pandemicflu.gov

Prepare Your Facility

Preparing your facility ahead of time for the possible activation of the Dispensing Site is essential.

☐ Identify a dispensing location on the premises

In order to dispense medications to a large number of people in a relatively short time, you will need to identify ahead of time a particular location on the premises that is capable of certain accommodations. This area should be fairly large and open, preferably a large meeting room or cafeteria. Use the sample Dispensing Site Flow Diagram (enclosed in workbook pocket) to help determine an appropriate location. Some key factors to consider include:

- Separate entrance and exit
- Easily identifiable by all employees
- Place to secure medications and supplies
- Able to accommodate people with disabilities
- Able to accommodate tables, chairs and large numbers of people



Practice your plan before an emergency occurs.

• Move people through the Dispensing Site in only one direction to avoid confusion and crossovers

Determine security needs and capabilities

Consider your current security resources and capabilities and determine if additional security will be needed in an emergency to protect your facility and staff. Employees attending the PRIVATE Dispensing Site will need to feel safe to do so. Furthermore, all medications will need to be secured at all times.

☐ Identify/purchase/store necessary supplies

- Office supplies (Pens, clipboards, etc. See General Supplies Checklist included in the workbook pocket)
- Tables and chairs
- Bags or envelopes
- Medical supplies (See Medical Supply Checklist included in the workbook pocket)

Develop Your Procedures

The planning committee should take charge of developing procedures directly related to PRIVATE Dispensing Site operations, in collaboration with your local public health agency.

Determine procedures specifically related to the activation, set-up, operation and deactivation of the Dispensing Site. Have procedures such as emergency call-down lists (also known as emergency calling trees) in place. The committee should lead the development of these procedures and work with local public health emergency planners as needed so that all parties involved are aware of the plans and procedures.

Determine how medications will be requested, delivered and/or returned

Your business will need to collaborate with your local public health agency to develop protocols for requesting a supply of medications from the national stockpile. You should have a count of the number of people you will supply with medications ready at the time of the emergency. This can be accomplished by maintaining accurate records and forms for employees and their household members, if applicable.

Once a request has been made, the local public health agency will contact your business regarding the transfer of medications. In some instances, the medications may be delivered to your site with a police escort. In these instances, a pre-determined delivery location should be identified in your planning efforts. You should also identify individuals authorized to accept and sign for delivery and provide that information to your local public health agency. Your security personnel should be on-hand at all times when the medications are on the premises. In other instances, public health agencies will have alternate methods of delivery such as having a business pick up medications at a predetermined location. Working closely with your local public health agency will ensure the best delivery planning for your business.

It is entirely possible that there will be some medications left over after all of your employees have attended the PRIVATE Dispensing Site. These medications must be returned to your local public health agency so that they may be used for others.

Some businesses may also choose to purchase a stockpile of specific medications for employees and their families to further expedite the dispensing process. If you are interested in this possibility, please consult your local public health emergency planner first.

Firm up plans for handling medical emergencies, security concerns, etc.

Your plan should include procedures for handling small/typical emergencies that could potentially happen during the dispensing process. Consider and plan for:

- Minor medical emergencies Call 9-1-1? Handle on-site?
- Security breach Call police? Handle on-site?

Exercise Your Plan

Make sure to practice the procedures you put into place. Exercising plans helps to identify any problems that can be rectified long before an emergency occurs. Consider conducting such exercises jointly with your local public health agency to further strengthen your collaboration.

What About Liability?

Due to the differences between state and local laws, there

is currently no 'blanket' liability coverage for PRIVATE Dispensing Sites. However, it may be possible for certain emergency exemptions or orders to be enacted at the time of the event that would provide liability protection. Currently, State and Local Public Heath officials are working to develop plans which address the liability issue. In the meantime, we advise consulting with your legal counsel as to the validity of these possible options within your area in relation to dispensing emergency medications to your employees.

In any case, we recommend that you examine your business or organization's liability and insurance coverage. Consider developing addenda that specifically address PRIVATE Dispensing Site concerns, and include legal counsel throughout your planning process.



Frequently Asked Questions (FAQ)

Is it possible that our business will need to operate a PRIVATE Dispensing Site after-hours, during the weekend, or on a holiday?

Public health emergencies and/or bioterrorism attacks can strike at any time. It is essential that your business be prepared to operate a PRIVATE Dispensing Site during non-working hours. Develop after-hours contact lists for key individuals and consider providing them to your local public health agency. Evaluate your facility and determine what and how long it would take to open and provide PRIVATE Dispensing Site services. Develop communication/notification procedures to alert and inform your employees during non-working hours.

What about employees who commute long distances to and from work?

As a PRIVATE Dispensing Site, you should expect to provide medications to all employees and possibly their families. Medications should be made available to long-distance commuters, but they are NOT required to attend your Dispensing Site. It may be more convenient for these individuals to attend PUBLIC Dispensing Sites near their residences. In any case, you should plan for each and every employee.

Could some parts of the region be affected more than others?

Public health emergencies can vary dramatically depending on factors such as weather, the disease, the mode of transmission, etc. It is entirely possible that some parts of a region may be required to provide emergency medications while others may not. Your local public health agency will use epidemiology — the study and/or investigation of diseases and outbreaks in a defined area or population — to determine the full impact of the public health emergency. Please be aware that even though an emergency event might occur, the services of your PRIVATE Dispensing Site may not be needed. Listen for information from your local public health agency throughout the event.

What happens after dispensing operations are completed?

After your PRIVATE Dispensing Site has completed its operations, you will need to provide the following to your local public health agency:

- Any unused medications
- Copies of all health assessment forms
- Copies of any incident reports

Thank You

Your local public health agency would like to thank you for taking the time to examine these materials and consider taking the first step toward becoming a PRIVATE Dispensing Site.

By developing long-lasting relationships with the private sector, government agencies will be more adept and prepared to respond to a potential public health emergency. We appreciate your cooperation.



Local Public Health Departments in the Portland Metropolitan Region

Clackamas County

2051 Kaen Road, Suite 367 Oregon City, OR 97045 Phone: 503-655-8430 • Fax: 503-655-8350 http://www.co.clackamas.or.us/community_health/ph/

Clark County

1601 E. Fourth Plain Boulevard Vancouver, WA 98661 Phone: 360-397-8000 • Fax: 360-397-8110 http://www.co.clark.wa.us/health/

Columbia County

PO Box 995, 2370 Gable Road St. Helens, OR 97051 Phone: 503-397-4651 • Fax: 503-397-1424 www.chdpublichealth.com

Multnomah County

426 SW Stark Street 8th Floor Portland, OR 97204 Phone: 503-988-3674 • Fax: 503-988-3676 www.mchealth.org

Washington County 155 N. First Avenue MS-5

Hillsboro, OR 97124
Phone: 503-846-3594 • Fax: 503-846-3644
http://www.co.washington.or.us/deptmts/hhs/hhsmain.htm

Missing any documents? Electronic versions of forms referenced in this workbook are made available by Washington County's Health and Human Services.

Information for Businesses within the Pandemic Flu website:

http://www.co.washington.or.us/deptmts/hhs/comm_hlh/panflu/panflu_wcdhhs.htm



A Call to Action: The Choice is Yours















This project was made possible through funding from the Centers for Disease Control and Prevention (CDC). The workbook was adapted by the Portland CRI Counties (Clackamas, Clark, Columbia, Multnomah and Washington) from the original document created by Missouri Department of Heath and Senior Services along with Mid-America Regional Council.



Cities Readiness Initiative www.marc.org/cri