


ADA Compliance Program

Clark County Sheriff's Office Central Precinct – NE 149th Street

Date: March 6, 2008 Committee Members:

- Wayne Yarnall
- Trenton Hanson
- Jesse Magana
- Bud Van Cleve
- Tim McVicker



Item #

Issue: Detectable Warnings

Issue:

Location: South Parking Lot - Access Aisles

Code: Code: IBC- Section 1102 Definitions –

Detectable Warnings – A standardized surface feature built in or applied to walking surfaces or other elements to warn visually impaired persons of hazards on a circulation path.

Notes: Ramps should be recessed and constructed in

the pathway; not extended out into the access

aisle

See ANSI A117.1-2003 Chapter 406 Curb Ramps – Curb ramps need to be constructed.

Item # 2

Issue: Curb Ramp Obstruction

Issue:

Location: South Parking Lot

Code: ANSI A117.1-2003 – Section 4006.8

Obstructions – Curb ramps shall be located or protected to prevent their obstruction by

parked vehicles.

Notes: Ramps should be recessed and constructed in

the pathway; not extended out into the access

aisle

See ANSI A117.1-2003 Chapter 406 Curb

Ramps – Curb ramps need to be constructed.

Item # 3

Issue: Ramp Edge Protection

Issue:

Location: South Parking Lot

Code: Edge Protection ANSI – Edge protection

complying with Section 405.9.1 or 405.9.2 shall be provided on each side of ramp runs

and at each side of ramp landings.

Notes:

Item #

Issue: Access Aisle Lines

4

Issue:

Location: South Parking Lot

Code: ANSI Chapter 5 – Section 502.4.4 Marking –

Access aisles shall be marked so as to

discourage parking in them.

Notes: Discourage Parking - Recommend re-painting

the lines within the access aisles to discourage

parking within the aisle area



Item # 5

Issue: Height and Clearance

Issue:

Location: Service/Work Counter in Lobby

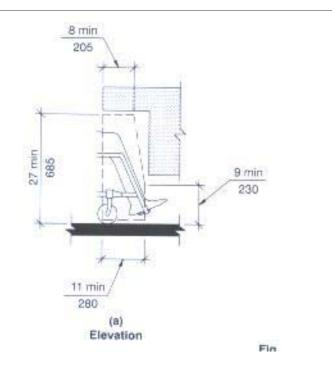
Code: Code ANSI 306.3.3 Minimum Depth – Where

knee clearance is required beneath an element

as part of a clear floor space, the knee

clearance shall be 11 inches minimum in depth and 9 inches above the floor and 8 inches

minimum in depth at 27 inches above the floor.



Notes:



Refer to drawing above.

Note:

- 1. Items under the service counter must be removed to provide wheelchair accessibility to the counter.
- 2. Display items on top of service counter must be removed when used by an individual for work.



Item # 6

Issue: Forward Reach

Issue:


Location: Accident Report Receptacle – South Entrance

Code: ANSI 308.2 Forward Reach; 308.2.1

Unobstructed – Where a forward reach is unobstructed, the high forward reach shall be 48 inches maximum and the low forward reach shall be 15 inches minimum above the floor.

Notes: The top of the receptacle needs to be lowered

to a maximum height of 48".



Item # 7

Walking Surface Issue:

Issue:

Public Telephone Southwest Corner of Building Location:

Code: ANSI 302 Floor Surfaces; 302.1 General -

Floor surfaces shall be stable, firm and slip

resistant.

Changes in Level; 303.2 Vertical - Changes in

level of 1/4 inch maximum in height shall be

permitted to be vertical.

Circulation path/area to the public phone is Notes:

inaccessible. The surface around the telephone pad needs to be elevated to a

uniform grade.