

Burnt Creek Trail

Period Analyzed: Friday, March 01, 2019 to Sunday, March 31, 2019





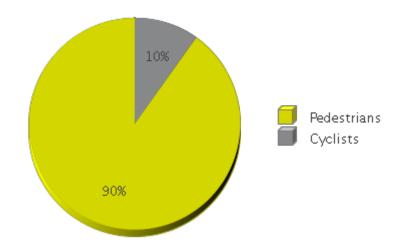
	Total Traffic for the Analyzed Period	Daily Average	Busiest Day of the Week	Distribution	
				IN	OUT
Pedestrians	246	12	Friday	48	52
Cyclists	27	1	Friday	74	26

IN: EB

OUT: WB



No picture available. You can add a picture to the counter's Eco-Visio file.



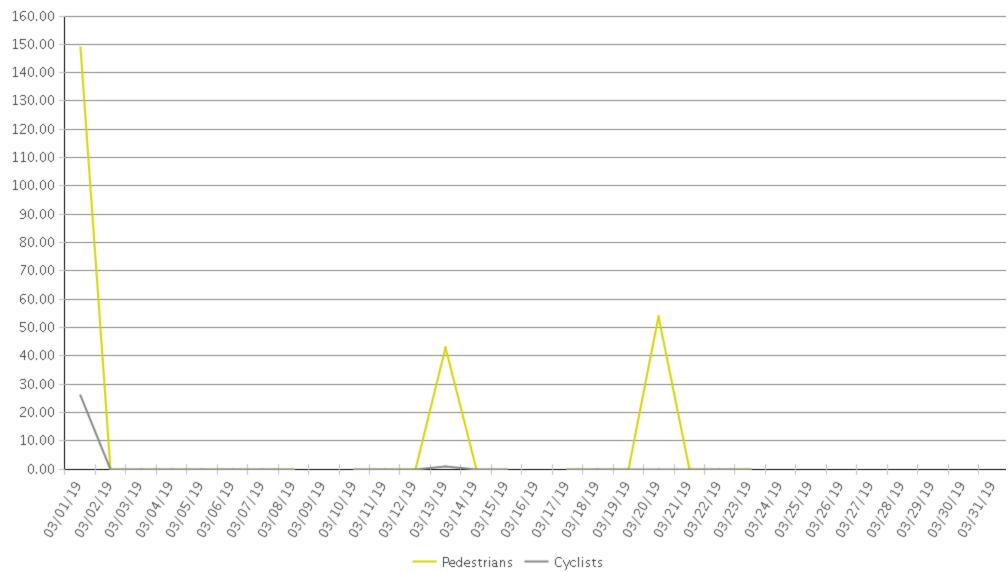
04/16/2019



Burnt Creek Trail



Period Analyzed: Friday, March 01, 2019 to Sunday, March 31, 2019

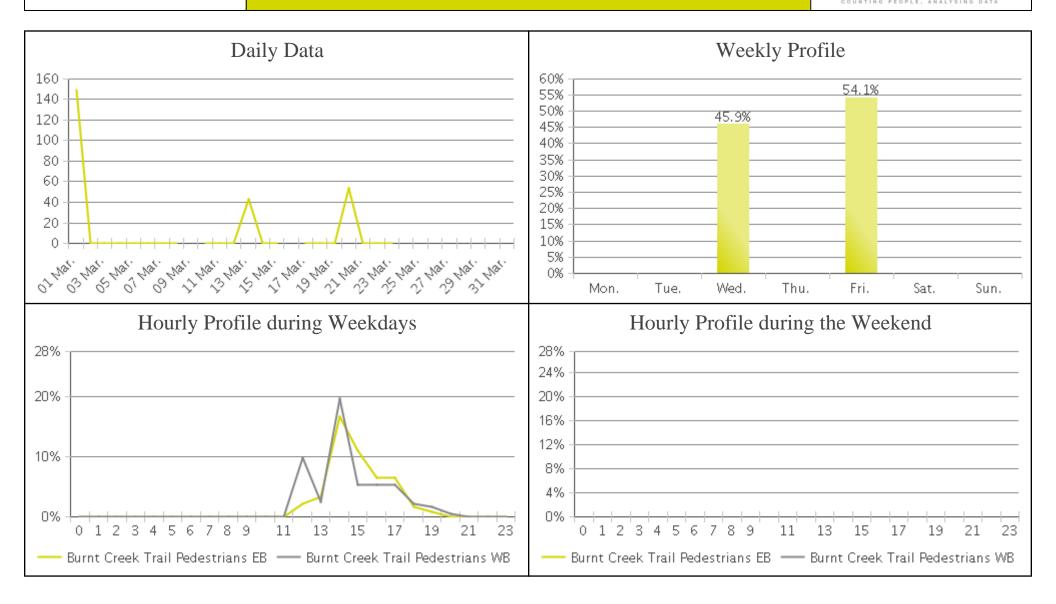




Burnt Creek Trail (Pedestrians)



Period Analyzed: Friday, March 01, 2019 to Sunday, March 31, 2019





Burnt Creek Trail (Cyclists)

Period Analyzed: Friday, March 01, 2019 to Sunday, March 31, 2019



