

RTC Board Sub-Committee: Member Dues Review

Presentation to: Clark County Council

February 10, 2016

Due Review Sub-committee

- Jeanne Stewart , Clark County (MPO County)
- Jack Burkman, City of Vancouver (MPO Large City)
- Melissa Smith, City of Camas (MPO Small City)
- Jeff Hamm, C-TRAN (Special District)

- Doug McKenzie,
 Skamania County (RTPO County)
- Nancy Baker, Port of Vancouver (Port Districts)
- Four Meetings
 - August 27, 2015
 - September 17, 2015
 - October 15, 2015
 - December 10, 2015

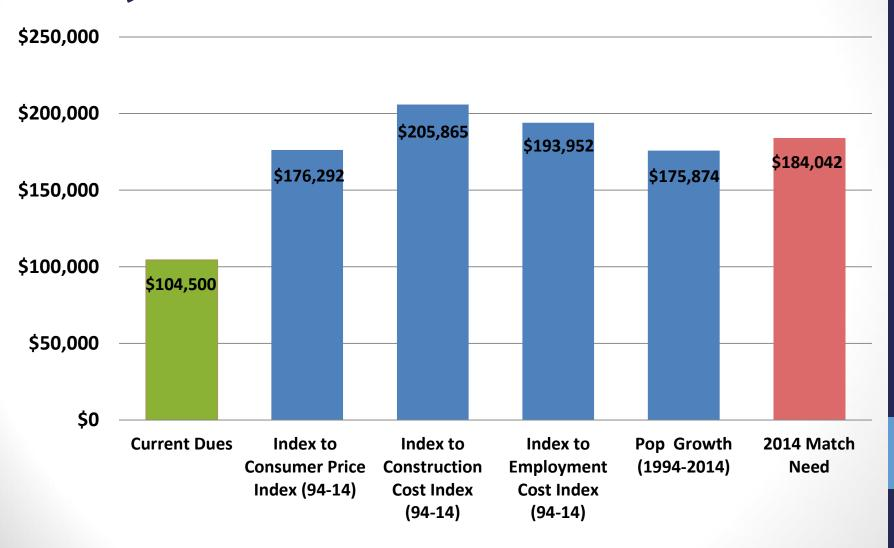
1994 to 2014 Changes

- The MPO/RTPO area population has grown from 282,390 to 477,034
 - An increase of 68.3%
- The Consumer Price Index has increased from 140.3 to 236.7
 - An increase of 68.7%
- RTC's average annual expenditures have increased 68.1%
 - 1994 98 average annual expenditure of \$929,993
 - 2010 14 average annual expenditure of \$1,562,930

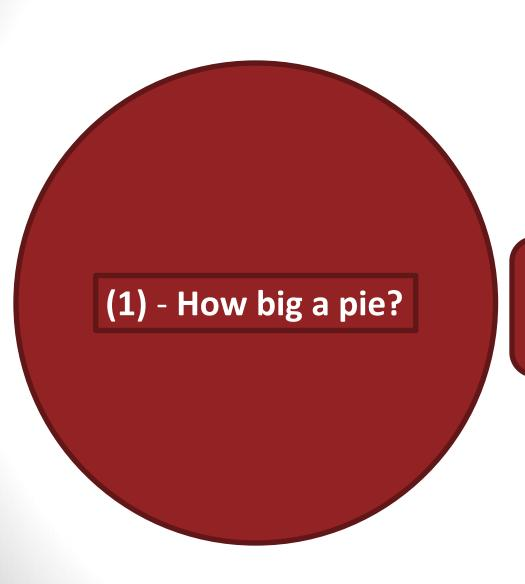
Peer Review Findings

- Most MPO dues shares are based on population
- Non-municipal members (such as DOTs, transit agencies and ports) are most often assessed a flat amount or fixed percentage as determined by the MPO policy board
- A few agencies assess based on a combined formula of regional share of population and assessed property values.

Options for Dues Baseline Adjustment

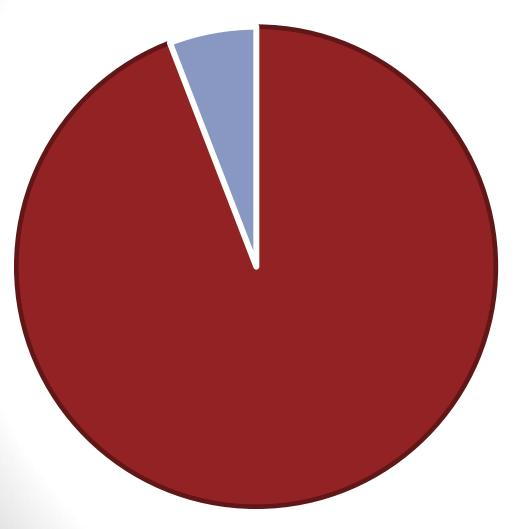


Dues Amount



\$180,0002014 match need
72% increase

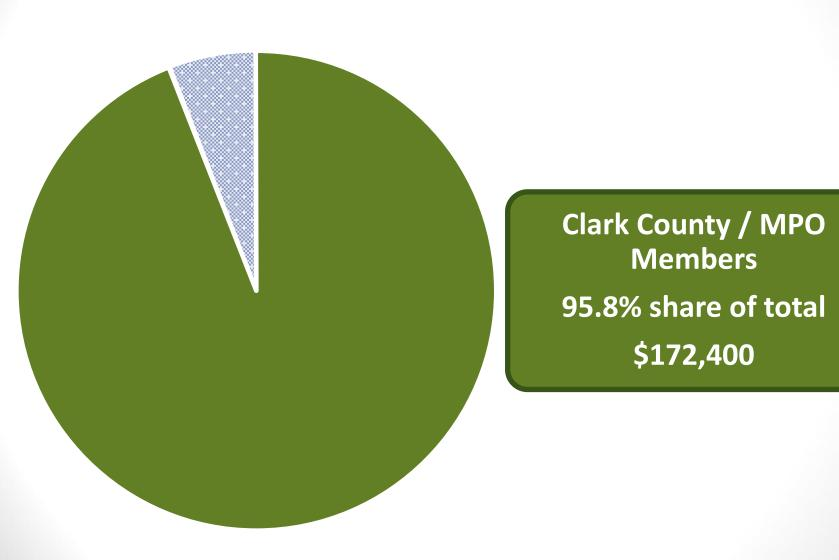
Dues For the Gorge Communities



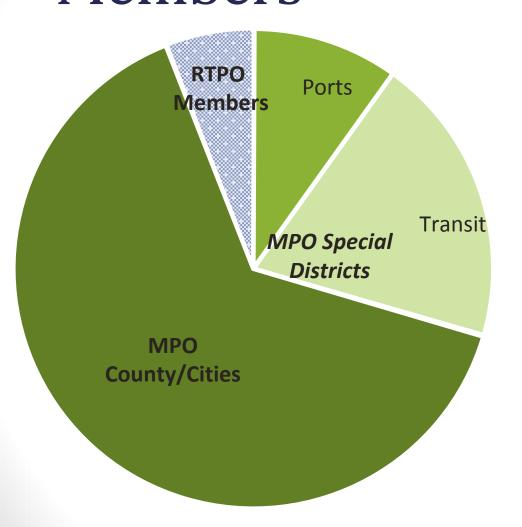
Gorge / RTPO Members
4.2% share of total
\$ 7,600

- Current dues: \$4,500 or4.3% of total dues
- 2014 RTPO portion of total staff hours = 4.9%
- 2014 RTPO portion of total costs = 4.5%

Dues For the MPO Area



Dues Split – MPO Area Members



10% Ports

20% C-TRAN

70% General Purpose Gov.

Summary of Proposed Dues

Total Dues						Jurisdiction	Population Share	Dues		Share of total
						Unincorporated Klickitat County	NA	\$	1,000	0.6%
\$ 180,000	RTPO @ 4.2%					Bingen	NA	\$	800	0.4%
		\$ 7,600			Goldendale	NA	\$	800	0.4%	
					White Salmon	NA	\$	800	0.4%	
						Port of Klickitat	NA	\$	800	0.4%
						Unincorporated Skamania County	NA	\$	1,000	0.6%
						North Bonneville	NA	\$	800	0.4%
						Stevenson	NA	\$	800	0.4%
						Port of Skamania	NA	\$	800	0.4%
	MPO @ 95.8%	\$172,400	C-TRAN @ 20% of MPO	\$	34,480	C-TRAN	100%	\$	34,480	19.2%
			Ports @ 10% of MPO	\$	17,240	Port of Vancouver	84.3%	\$	14,526	8.1%
						Port of Ridgefield	5.0%	\$	870	0.5%
						Port of Camas/Washougal		\$	1,843	1.0%
			General Purpose Govenements @ 70% of MPO	\$ 1	120,680	Unincorporated Clark County		\$	57,271	31.8%
						Battle Ground		\$	5,091	2.8%
						Camas	4.7%	\$	5,691	3.2%
						La Center		\$	831	0.5%
						Ridgefield		\$	1,645	0.9%
						Vancouver		\$	45,623	25.3%
						Washougal	3.4%	\$	4,064	2.3%
						Yacolt	0.4%	\$	442	0.2%

Future Dues Adjustment and Review

- Dues for MPO members recommended to be adjusted annually using a Bureau of Labor Statistics national cost index: Employment Cost Index - State and Local Government professional workers series.
- Establish a 5-year (interval) full dues review assessment cycle (Board sub-committee) to review and adjust the following:
 - Review total Dues assessment and current RTC budget needs
 - Adjust MPO population share distributions with then current OFM forecasts within general-purpose government and Port district categories
 - Review RTPO dues and adjust as needed a fixed dues share distribution among counties and cities / port districts.

Next Steps

- RTC Board to review final Staff recommendation and request for action on April 5, 2016
- Dues Assessment to be effective January 1, 2017



Contact

Matt Ransom, Executive Director

E: Matt.Ransom@RTC.WA.Gov

P: 360-397-6067 x.5208

W: www.RTC.WA.Gov